# ⟨SKX5206 TOP SPACE SIZE⟩ 270 175 660 SKX5206 SKX5714 SKX5706

W

## ●CHEST (6-DRAWER)

**SKX5000 SERIES** 

No. SKX520	<b>)6</b> ▼kg 42	<b>#1</b>	
• Size • Drawer size	L665×W450×H500 ℓ 565×w400×h35×5		Slide rail
• Drawer divider >	$\ell$ 565×w400×h60×1 ×4 • Middle-sized tray >	<1 • Drawer Liner ×6	Ball bearing

• The permissible load for each drawer is up to 23kg.

#### ●ROLLER CABINET (6-DRAWER)

• The permissible load for each drawer is up to 23kg. Maximum permissible load is 500kg (including product weight).

No. SKX57	06	<b>▼</b> kg 48	₩1	
<ul><li>Size</li><li>Drawer size</li><li>Drawer divider</li></ul>	ℓ 565×1 ℓ 565×1 ℓ 565×1 ℓ 565×1	W460×H880 w395×h 90> w395×h 35> w395×h 60> w395×h145> • Small×2•	2 1 2 1	Slide rail Ball bearing r ×1 • Drawer Liner ×6

\*Replacement parts are available. Check with your dealer for details \*Refer to P.308 for methods on removing the drawer.

●ROLLER CABINET (14-DRAWER)

• The permissible load for each drawer is up to 23kg. • Maximum permissible load is 500kg (including product weight).

**▼**kg 110

Left ℓ 565×w395×h 90×1 Left ℓ 565×w395×h 60×6 Left ℓ 565×w395×h145×1 Right ℓ 290×w395×h 90×1

Right ℓ 290×w395×h 60×4 Right ℓ 290×w395×h310×1
• Drawer divider Large×2 • Small×2 • Drawer Liner Large ×8 • Small×5

L1040×W460×H1045

No. SKX5714

• Size

• Drawer size

 Special locking system
 Special locking system to lock all drawers with a single key action.



• Large castors ø125×50 hard rubber castor for quiet and smooth moving.



• SKX5706 · 5708 · 5714

## · Flat handles

The handles on the chest are designed to be flat; convenient for use in limited space.



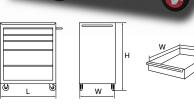
• SKX5205 · 5206

## ⟨SKX3209 TOP SPACE SIZE⟩ 265 ⋣00 905 SKX3209

#### $\langle SKX3206 \text{ TOP SPACE SIZE} \rangle$







## **SKX3000 SERIES**

## ●CHEST (9-DRAWER)

No. SKX32	209	<b>▼</b> kg 47	⊜1		
• Size • Drawer size • Tray ×1 • Draw	Right	L1030×W405×I ℓ 170×w395×I ℓ 565×w395×I ℓ 565×w395×I ℓ 290×w395×I ℓ 290×w395×I er Large×3 • Mid	n 50×3 n 80×1 n105×2 n130×1 n105×2	nall×3	Slide rail  Ball bearing

• The permissible load for each drawer is up to 15kg.

●ROLLER CABINET (12-DRAWER)					
No. SKX37	12	<b>▼</b> kg 95	⊕ 1		
Size     Drawer size  Top liner ×1	Left Left Left Right Right Right Drawer	L1040×W465×I \$\ell 565×w415×h \$\ell 565×w415×h \$\ell 565×w415×h \$\ell 295×w415×h \$\ell 295×w415×h	1105×1 1 80×5 1160×1 1105×1 1 80×3 1325×1		Slide rail  Ball bearing

- The permissible load for each drawer is up to 15kg.
- Maximum permissible load is 260kg (including product weight).
- \*Replacement parts are available. Check with your dealer for details \*Refer to P.308 for methods on removing the drawer.

Rails with ball bearings
 The drawer can be pulled out. No blind corners. The double suspension rails allow smooth drawer movement.



· Common to the SKX3000 Series

#### • Easy-to-grip pipe form handle The easy-to-grip handle makes positioning easy when transporting.



#### Resin grip side handle provides soft touch to the hand



• Large castors ø125×50 head rubber castor for quiet and smooth moving.





#### ●CHEST (6-DRAWER) No. SKX3206

CITALOE OO	* 118 20	Φ.
• Size • Drawer size	L665×W305×H ℓ 170×w275×h ℓ 570×w275×h ℓ 570×w275×h	390 50×3 50×2
	0 0 7 0 11 11	00.1



This model supercedes the SKX3106

• The permissible load for each drawer is up to 15kg.

#### ●ROLLER CABINET (5-DRAWER)

THOLLEN CADINET (3-DRAWER)					
No. SKX370	<b>5</b> ▼kg 47 😭 1				
• Size • Drawer size • Top liner ×1 • Dr	L675×W460×H880 ℓ 570×w420×h 80×2 ℓ 570×w420×h105×1 ℓ 570×w420×h160×2 awer Liner Large ×5	Slide rail  Ball bearing			
MODEL This mode	el supercedes the SKX3605				
	ad for each drawer is up to 15kg. ible load is 260kg (including product weight).				



#### ●WAGON (2-LAYER)

#### No. SKX2512 **▼**kg 14 **⇔1**

L670×W460×H375 Size

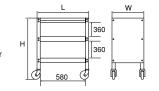
- Large diameter castor (100×50mm) has been employed
- Wide and large castors for stable moving. All castors are free way castors with stoppers for smooth movement and safety locking.
- Wide handle
- Case-width big handle for easy gripping and

## • The customer is to assemble the unit after purchase

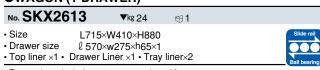
#### ●WAGON (3-LAYER)

#### No. SKX2513 **▼**kg 22 L670×W460×H900

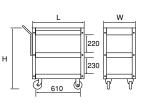
- Convenient punched panel in one side can be used for multi purposes. Large castors Large diameter castor (100×50mm) has been
- employed • Wide and large castors for stable moving. All castors are free way castors with stoppers for
- smooth movement and safety locking. · The customer is to assemble the unit after purchase



## ●WAGON (1-DRAWER)



- The package includes a stopper equipped free castor (2 units) and fixed castor (2 units). (ø100×30mm)
- Chests can be laid over top The SKX0203, SKX1202, SKX1203, and the SKX3206 can be laid over the top plate. · The customer is to assemble the unit after
- purchase



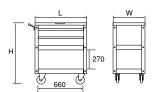
#### •WAGON (2-DRAWER)

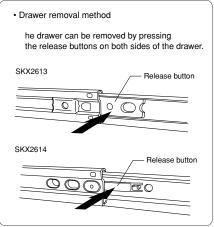
#### No. SKX2614 **▼**kg 48

- Size L775×W515×H880
- Drawer size  $\ell$  630×w445×h65×2 • Top liner  $\times 1$  • Drawer Liner  $\times 2$  • Tray liner  $\times 1$
- All castors are free rotating castors (2 with stoppers)
- (ø100×30mm)
- The top can be opened to store tools Both sides have holders for storing driver tools etc.
- 2 step locking system
- The drawer locks can be operated through the lever within the top, and the top section can be locked using
- The customer is to assemble the unit after purchase



(Top is open) Tools are sold separately.





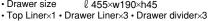
\*Replacement parts are available. Check with your dealer for details.



## ●CHEST (3-DRAWER)

OIILOI (C	DITATION		
No. SKX021	<b>3</b> (Solid Red) ▼kg 11	⊕1	
No. SKX021	3S (Metallic Silver) ▼kg 11	⊜1	
No. SKX021	3BK (Solid Black) ▼kg 11	⊕1	
• Size	L520×W215×H300		Slide rail

ℓ 500×w200×h60 • Drawer size  $\ell$  455×w190×h45



· Maximum storage capacity in a compact size.

This storage unit has a large capacity while being compact, and is equipped with a side handle that makes transporting easier.

\*Replacement parts are available. Check with your dealer for details

#### ●CHEST (2-DRAWER)

#### No. SKX1202 ▼kg 8 **⊕1** Size L520×W220×H240

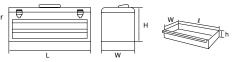
 Top space ℓ 510×w205×h65 Drawer size ℓ 453×w205×h45×2

Top liner×1 • Drawer Liner×2 • Drawer divider×4

· Maximum storage capacity in a compact size.

This storage unit has a large capacity while being compact, and is equipped with a side handle that makes transporting easier.

\*Replacement parts are available. Check with your dealer for details



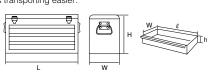
#### **OCHEST (3-DRAWER)**



• Maximum storage capacity in a compact size.

This storage unit has a large capacity while being compact, and is equipped with a side handle that makes transporting easier.

\*Replacement parts are available. Check with your dealer for details











Bearing rails that allow closing of drawers are equipped to the unit.

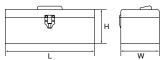
A KTC logo has been for smooth opening and embossed on the top. (only SKX0203S)

#### **•TOOL BOX**

No. <b>SKX1110</b>	<b>▼</b> kg 2.1	⊎1

 Size L405×W180×H190 Tray Size ℓ 390×w150×h70

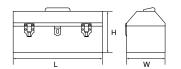
- Tool box for multi purposes.
- Good for storing your collections (hobby)
- · With tray

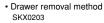


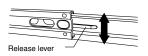
#### **OTOOL BOX**

No. SKATUTU VKg 4	No. SKX1010	<b>▼</b> kg 4	⊕1
-------------------	-------------	---------------	----

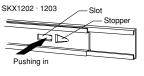
- Size L505×W180×H205 Tray Size ℓ 480×w155×h100
- Semicylindrical shape tool box. · With big tray for easy carrying.







The lock is released by moving up/down the release lever on both sides of the drawer, allowing the drawer to be removed.



Fully pull out the drawers and then push in the notch from both drawer rail slots.

The drawers can then be removed.